





UPHOLSTERED FURNITURE





DR. MATTRESS FURNITURE CATALOGUE


UPHOLSTERED FURNITURE







BEDS COLLECTION



Antalya

Bed Set

The Antalya bed set provides a chic style with a balanced headboard that transforms your sleeping area. The headboard has a wooden particle board core, adorned with a button-tufted design, decorative pins, and supported by a lightweight steel structure frame. The upholstered footboard and sideboards feature a particle board core, a lightweight steel frame with connecting hooks for easy assembly and black powder coated steel legs to support the base. For the base, Dr. Mattress Furniture recommends the use of a flat plywood base instead of a slatted base to increase the durability of the mattress.



Assos

Bedset

Experience distinct comfort with the Assos bed featuring an upholstered headboard with a wooden particle board core and supported by a lightweight steel structure frame. The upholstered footboard and sideboards feature a particle board core and a lightweight steel frame with connecting hooks for easy assembly as well as a black powder coated steel legs to support the base. For the base, Dr. Mattress Furniture recommends the use of a flat plywood base instead of a slatted base to increase the durability of the mattress.







Bergama

Bedset

Experience elevated comfort with the Bergama bed. The epitome of luxury, Bergama Beds features a laminated wooden panel board core, adorned with a fabric or leather upholstered button-tufted design. The upholstered footboard and sideboards feature a particle board core, a lightweight steel frame with connecting hooks for easy assembly and black powder coated steel legs to support the base. For the base, Dr. Mattress Furniture recommends the use of a flat plywood base instead of a slatted base to increase the durability of the mattress.



Bergama XL

Bedset

Discover elevated comfort with the Bergama XL bed which features a laminated wooden panel board core, adorned with a fabric or leather upholstered button-tufted design. The upholstered footboard and sideboards feature a particle board core, a lightweight steel frame with connecting hooks for easy assembly and black powder coated steel legs to support the base. Dr. Mattress Furniture recommends the use of a flat plywood base instead of a slatted base to increase the durability of the mattress.







Bergama 2XL

Bedset

Unmatched support on the Bergama Double XL bed which features a laminated wooden panel board core, adorned with a fabric or leather upholstered button-tufted design. The upholstered footboard and sideboards feature a particle board core, a lightweight steel frame with connecting hooks for easy assembly and black powder coated steel legs to support the base. Dr. Mattress Furniture recommends the use of a flat plywood base instead of a slatted base to increase the durability of the mattress.



Elite

Bedset

Experience unmatched support with the Elite bed, the epitome of luxury. The headboard has a wooden particle board core supported by a lightweight steel structure frame. The upholstered footboard and sideboards feature a particle board core, a lightweight steel frame with connecting hooks for easy assembly and black powder coated steel legs to support the base. Dr. Mattress Furniture recommends the use of a flat plywood base instead of a slatted base to increase the durability of the mattress.







Bursa

Bedset

The Bursa bed combines supreme comfort and elegant style with a balanced headboard that transforms your sleeping area. The headboard has a wooden particle board core, adorned with decorative pins, and supported by a lightweight steel structure frame. The upholstered footboard and sideboards feature a particle board core, a lightweight steel frame with connecting hooks for easy assembly and black powder coated steel legs to support the base. For the base, Dr. Mattress Furniture recommends the use of a flat plywood base instead of a slatted base to increase the durability of the mattress.



Ephesus

Bedset

The Ephesus bed combines style & elegance featuring a headboard with a wooden particle board core, adorned with a button-tufted design, and supported by a lightweight steel structure frame. The upholstered footboard and sideboards feature a particle board core, a lightweight steel frame with connecting hooks for easy assembly and black powder coated steel legs to support the base. Dr. Mattress Furniture recommends the use of a flat plywood base instead of a slatted base to increase the durability of the mattress.







Perge

Bedset

Indulge in ultimate luxury with the Perge bed. The headboard has a wooden particle board core, adorned with a button-tufted design and supported by a lightweight steel structure frame. The upholstered footboard and sideboards feature a particle board core, a lightweight steel frame with connecting hooks for easy assembly and black powder coated steel legs to support the base. For the base, Dr. Mattress Furniture recommends the use of a flat plywood base instead of a slatted base to increase the durability of the mattress.



New Ephesus

Bedset

The New Ephesus bed is the epitome of elegance featuring a headboard with a wooden particle board core, adorned with a button-tufted design, and supported by a lightweight steel structure frame. The upholstered footboard and sideboards feature a particle board core, adorned with a button-tufted design, a lightweight steel frame with connecting hooks for easy assembly and black powder coated steel legs to support the base. Dr. Mattress Furniture recommends the use of a flat plywood base instead of a slatted base to increase the durability of the mattress.







Platform

Bedset

Experience simplified comfort with the Platform bed featuring a headboard with a wooden particle board core, and supported by a lightweight steel structure frame. The upholstered footboard and sideboards feature a particle board core, a lightweight steel frame with connecting hooks for easy assembly and black powder coated steel legs to support the base. For the base, Dr. Mattress Furniture recommends the use of a flat plywood base instead of a slatted base to increase the durability of the mattress.



Millet


Bedset

Embrace the beauty of nature with the Millet featuring a panel board headboard frame. The upholstered footboard and sideboards feature a particle board core, a lightweight steel frame with connecting hooks for easy assembly and black powder coated steel legs to support the base. Dr. Mattress Furniture recommends the use of a flat plywood base instead of a slatted base to increase the durability of the mattress.



Headboard

152cm Height.





Tausi

Bedset

With an unmistakable headboard design, the Tausi Bed showcases elegant style and an emphasis on comfort. Featuring a headboard with a wooden particle board core and supported by a lightweight steel structure frame. The upholstered footboard and sideboards feature a particle board core, a lightweight steel frame with connecting hooks for easy assembly and polished silver stainless steel legs to support the base. Dr. Mattress Furniture recommends the use of a flat plywood base instead of a slatted base to increase the durability of the mattress.



Panel


Bedset

This panel board bed embodies modern design with a touch of elegance. Known for its durability and versatility, the Panel bed provides a stable and long-lasting structure. The footboard and sideboard features connecting hooks for easy assembly and black powder coated steel legs to support the base. Dr. Mattress Furniture recommends the use of a flat plywood base instead of a slatted base to increase the durability of the mattress.



Headboard

144cm Height.





Troy Squared

Bedset

Experience unyielding comfort with the Troy Squared bed. The headboard has a wooden particle board core supported by a lightweight steel structure frame. The upholstered footboard and sideboards feature a particle board core, a lightweight steel frame with connecting hooks for easy assembly and black powder coated steel legs to support the base. Dr. Mattress Furniture recommends the use of a flat plywood base instead of a slatted base to increase the durability of the mattress.



Romance

Bedset

Experience sophisticated comfort with the Romance bed featuring a headboard with a wooden particle board core, adorned with a button-tufted design, and supported by a lightweight steel structure frame. The upholstered footboard and sideboards feature a particle board core, a lightweight steel frame with connecting hooks for easy assembly and black powder coated steel legs to support the base. Dr. Mattress Furniture recommends the use of a flat plywood base instead of a slatted base to increase the durability of the mattress.







Super Romance

Bedset

The Super Romance Bed offers an unrivaled sleep experience and comfort. Featuring a headboard with a wooden particle board core, adorned with a button-tufted design, and supported by a lightweight steel structure frame. The upholstered footboard and sideboards feature a particle board core, a lightweight steel frame with connecting hooks for easy assembly and black powder coated steel legs to support the base. Dr. Mattress Furniture recommends the use of a flat plywood base instead of a slatted base to increase the durability of the mattress.



Headboard

144cm Height.

Troy Flower

Bedset

Elegance meets unmatched support in the Troy Flowered featuring a headboard with a wooden particle board core, and supported by a lightweight steel structure frame. The upholstered footboard and sideboards feature a particle board core, a lightweight steel frame with connecting hooks for easy assembly and black powder coated steel legs to support the base. Dr. Mattress Furniture recommends the use of a flat plywood base instead of a slatted base to increase the durability of the mattress.







Super Troy

Bedset

Experience exclusive comfort with the Super Troy bed featuring a headboard with a wooden particle board core, and supported by a lightweight steel structure frame. The upholstered footboard and sideboards feature a particle board core, a lightweight steel frame with connecting hooks for easy assembly and black powder coated steel legs to support the base. Dr. Mattress Furniture recommends the use of a flat plywood base instead of a slatted base to increase the durability of the mattress.



Divan

Bedset

Materials

Plywood base, Steel structure, upholstered fabrics.


Colors











Description

The Divan bed is a versatile and practical sleeping solution featuring a wooden particle board core base, and supported by a lightweight steel structure frame and black powder coated steel legs to support the base. Dr. Mattress Furniture recommends the use of a flat plywood base instead of a slatted base to increase the durability of the mattress.

Headboard

No Headboard





CHAIRS COLLECTION

Almira

Lounge Chair

Almira chair is a fusion of form and function. Its plywood base, silver steel legs, and plastic leg caps offer a blend of durability, style, and comfort, making it a perfect addition to any contemporary space. This chair seamlessly combines form and function, creating a contemporary and practical seating solution. Available in multiple colors upon request.



Plywood base, Steel structure.





Amour w/ Metal Legs

Lounge Chair

Amour upholstered lounge chair with steel legs, is the epitome of comfort and style. It's designed to provide a luxurious seating experience while adding a touch of sophistication to any living environment. With a wide variety of fabrics and leathers to choose from, the amour chair can be customized to match your space.

Materials

Amour w/ Wooden Legs

Lounge Chair

The Amour upholstered lounge chair with wooden legs, is the epitome of comfort and style. It's design combines the natural beauty of wood, the plush comfort of foam, and the rigid structure of steel resulting in a piece that is as functional as it is visually stunning



Steel structure base, wooden legs, upholstered fabrics, polyurethane foam filling.





Chester

Lounge Chair

The Chester upholstered lounge chair with wooden structure and legs, creates a distinct seating experience combined with a natural aesthetic design. It's design combines the natural beauty of wood, the plush comfort of foam, and the rigid structure of steel resulting in a piece that is as functional as it is visually stunning

Materials

Wooden structure base and legs, upholstered fabrics, polyurethane foam filling.

Crescent

Lounge Chair

The crescent-shaped upholstered chair with a steel frame and foam-filled cushioning is a perfect blend of artistry and functionality. Its contemporary design, ergonomic shape, and comfortable padding make it an ideal choice for those seeking a unique and luxurious seating experience that also adds a touch of modern elegance to their decor.







Duna

Lounge Chair

The Duna upholstered lounge chair with wooden frame and legs, combines effortless style with comfort. It's ergonomic design conforms to the shape of the body's natural curves, providing a luxurious seating experience while adding a touch of sophistication to any living space.

Materials

Steel structure base, wooden legs, upholstered fabrics, polyurethane foam filling.

Jean Counter

Lounge Chair

The Jean Counter upholstered chair with a steel frame and foam-filled cushioning is a perfect blend of artistry and functionality. Its contemporary design, ergonomic shape, and comfortable padding make it an ideal choice for those seeking a unique and luxurious seating experience that also adds a touch of modern elegance to their decor.







Jean

Lounge Chair

The Jean office upholstered lounge chair with steel legs, offers comfortable seating experience with its simple ergonomic craftsmanship. It's designed to provide a luxurious seating experience while adding a touch of sophistication to any living space. Its strong metal frame offers a stable support structure to the base complemented with plastic leg caps to prevent scratches and marks on the floors.

Materials

Jackson

Lounge Chair

The Jackson Chair upholstered lounge chair with steel legs, is the epitome of comfort and style. It's designed to provide a luxurious seating experience while adding a touch of sophistication to any living space. Its strong metal frame offers a stable support structure to the base complemented with plastic leg caps to prevent scratches and marks on the floors.







Ladin

Lounge Chair

The Ladin Chair upholstered lounge chair with steel legs redefines luxury and comfort with its ergonomic design and upholstered back and seat.. It's designed to provide a luxurious seating experience while adding a touch of sophistication to any living space. Its strong metal frame offers a stable support structure to the base complemented with plastic leg caps to prevent scratches and marks on the floors.

Materials

Milla

Lounge Chair

The Milla Chair upholstered lounge chair with a steel frame and wooden legs, redefines comfort and luxury with its ergonomic construction with armrests that complement your body shape. It's designed to provide a luxurious seating experience while adding a touch of sophistication to any living space. Its strong metal frame offers a stable support structure to the base complemented with plastic leg caps to prevent scratches and marks on the floors.



Steel structure base, wooden legs, upholstered fabrics, polyurethane foam filling.





Mitra

Lounge Chair

The Mitra Chair upholstered lounge chair with a steel frame and wooden legs, is the epitome of comfort and style. It's designed to provide a luxurious seating experience while adding a touch of sophistication to any living space. Its strong metal frame offers a stable support structure to the base complemented with plastic leg caps to prevent scratches and marks on the floors.

Materials

Martha

Lounge Chair

The Martha Chair upholstered lounge chair with wooden frame and legs, redefines luxury and comfort with its ergonomic design and upholstered back and seat.. It's designed to provide a luxurious seating experience while adding a touch of sophistication to any living space. Its natural wooden frame offers a stable support structure to the base complemented with plastic leg caps to prevent scratches and marks on the floors.



Wooden structure base and legs, upholstered fabrics, polyurethane foam filling.





Natura

Lounge Chair

The Natura Chair upholstered lounge chair with a plywood seat frame and wooden legs, combines comfort with a natural wooden aesthetic . It's designed to provide a luxurious seating experience while adding a touch of sophistication to any living space. Its strong plywood frame offers a firm support structure to the base complemented with plastic leg caps to prevent scratches and marks on the floors.

Materials

Wooden structure base and legs, upholstered fabrics, polyurethane foam filling.

Moon

Lounge Chair

The Mitra Chair upholstered lounge chair with a steel frame and wooden legs, is the epitome of comfort and style. It's designed to provide a luxurious seating experience while adding a touch of sophistication to any living space. Its strong metal frame offers a stable support structure to the base complemented with plastic leg caps to prevent scratches and marks on the floors.







Moon Counter

Lounge Chair

The Moon Counter upholstered lounge chair with steel legs, is build with simplistic ergonomic construction offering a firm support. It's designed to provide a luxurious seating experience while adding a touch of sophistication to any living space. Its strong metal frame offers a stable support structure to the base complemented with plastic leg caps to prevent scratches and marks on the floors.

Materials

Samba

Lounge Chair

The Samba Chair upholstered lounge chair with a steel frame and wooden legs, is the epitome of comfort and style. It's designed to provide a luxurious seating experience while adding a touch of sophistication to any living space. Its strong metal frame offers a stable support structure to the base complemented with plastic leg caps to prevent scratches and marks on the floors.







Violet

Lounge Chair

The Violet Chair upholstered lounge chair with steel legs, is the epitome of comfort and style. It's designed to provide a luxurious seating experience while adding a touch of sophistication to any living space. Its strong metal frame offers a stable support structure to the base complemented with plastic leg caps to prevent scratches and marks on the floors.


Materials







SOFAS COLLECTION



Ankara

Sofa Set

The Ankara sofa with cushion Or Ankara sofa with Cabinet is produced using 10cm height pocket springs with super high resilient foam , Its steel structured with a flat base chipboard, fibre filling on the throw pillows and seat cushions , comes inclusive of throw pillows on all seats.

Colors









Variations

- 1 Seater (No throw pillow).
- 2 Seater.
- 3 Seater.
- Corner Seat.
- Single Long.

Beatrix

Sofa set

Beatrix sofa with cushion is produced using 10cm height pocket springs with super high resilient foam. Its steel structured with a flat base chipboard, ball fibre filling on the throw pillows and pocket spring seat cushions. Comes inclusive of throw pillows on all seats.



Variations

3 seater, 2 seater, 1 seater or L-shape of 3-seater single arm + single long or U-shape.



Barcelona

Sofa set

Barcelona sofa with cushion is produced using 10cm height pocket springs with super high resilient foam. Its steel structured with a flat base chipboard, ball fibre filling on the throw pillows and pocket spring seat cushions. Comes inclusive of throw pillows on all seats.

Variations

3 seater, 2 seater, 1 seater or L-shape of 3-seater single arm + single long or U-shape.

Cappadocia

Sofa Set

Cappadocia sofa is produced using advanced individually pocket springs with super high resilient foam and fibre filling on both back and seat cushions, Its steel structured with a flat base chipboard acts as base support (this is being phased away to be replaced with elastic band straps to provide instant comfort). Comes inclusive of throw pillows on both the 3-seater and 2-seater. The 3-seater sofa comes with 2 partitions on both the back cushion and seat cushion.

Colors









Variations





Cindy L-Shaped

Sofa set

Cindy L-shaped sofa is produced using height advanced individually pocket springs with super high resilient foam and fibre filling on both back and seat cushions, Its steel structured with a flat base chipboard acts as base support (to be replaced with elastic band straps to provide instant comfort).

Variations

3 seater, 2 seater, 1 seater or L-shape of 3-seater single arm + single long or U-shape.

Cindy

Sofa set

Cindy sofa is produced using height advanced individually pocket springs with super high resilient foam and fibre filling on both back and seat cushions, Its steel structured with a flat base chipboard acts as base support (this is being phased out to be replaced with elastic band straps to provide instant comfort).



Variations

3 seater, 2 seater, 1 seater or L-shape of 3-seater single arm + single long or U-shape.



Istanbul

Sofa Set

Istanbul sofa with cushion or Istanbul sofa with Cabinet is produced using 10cm height pocket springs with super high resilient foam. Its steel structured with a flat base chipboard, ball fibre filling on the throw pillows and pocket spring seat cushions. Comes inclusive of throw pillows on all seats.

Colors









Variations

- 1 Seater (No throw pillow).
- 2 Seater.
- 3 Seater.
- Corner Seat.
- Single Long.

ECO Estella

Sofa set

ECO Estella sofa is produced using advanced individually pocket springs with super high resilient foam and fibre filling on both back and seat cushions, Its steel structured with a flat base chipboard acts as base support (this is being phased away to be replaced with elastic band straps to provide instant comfort).







Estella

Sofa set

Estella sofa is produced using height advanced individually pocket springs with super high resilient foam and fibre filling on both back and seat cushions, Its steel structured with a flat base chipboard acts as base support (this is being phased away to be replaced with elastic band straps to provide instant comfort).

Variations

Tarsus

Sofa Set

Tarsus sofa is produced using advanced individually pocket springs with super high resilient foam and fibre filling on both back and seat cushions, Its steel structured with a flat chipboard base provides firm support. It comes inclusive of throw pillows on both the 3-seater and 2-seater. The 3-seater sofa comes with 2 partitions on both the back cushion and seat cushion. Instead of the decorative legs ,it is produced with full metal framework which in return offers full support to the base structure. The frame can be polished using different shades available for selection.







Lisbon

Sofa Set

Lisbon sofa with cushion or Lisbon sofa with Cabinet is produced using 10cm height pocket springs with super high resilient foam. Its steel structured with a flat base chipboard, ball fibre filling on the throw pillows and pocket spring seat cushions. Comes inclusive of throw pillows on all seats.

Colors









Variations

- 1 Seater (No throw pillow).
- 2 Seater.
- 3 Seater.
- Corner Seat.
- Single Long.

Nairobi

Sofa Set & Sofa Bed

The Nairobi sofa bed is build with a steel structure frame as well as pocket spring cushions with super high resilient foam and fiber filling. The sofa also comes with an opening and closing mechanism for easy conversion between sofa and bed configurations. It is also modular with knock-down capabilities where the arm, body and seat base can be separated for ease of transportation.



3 seater, 2 seater, 1 seater, Sofa Bed.





Naivasha

Sofa set w/ Bed

The Naivasha sofa bed is build with a steel structure frame as well as pocket spring cushions with super high resilient foam and fiber filling. The sofa also comes with an opening and closing mechanism for easy conversion between sofa and bed configurations. It is also modular with knock-down capabilities where the arm, body and seat base can be separated for ease of transportation.

Variations

Nakuru

Sofa Set w/ Bed

The Nakuru sofa bed is build with a steel structure frame as well as pocket spring cushions with super high resilient foam and fiber filling. The sofa also comes with an opening and closing mechanism for easy conversion between sofa and bed configurations. It is also modular with knock-down capabilities where the arm, body and seat base can be separated for ease of transportation.



Variations



Narok

Sofa set w/ Bed

The Narok sofa bed is build with a steel structure frame as well as pocket spring cushions with super high resilient foam and fiber filling. The sofa also comes with an opening and closing mechanism for easy conversion between sofa and bed configurations. It is also modular with knock-down capabilities where the arm, body and seat base can be separated for ease of transportation.

Variations





POUFFE COLLECTION

Square Pouffe 45cm x 45cm

Sofa Pouffe

The pouffe is square in shape, measuring 45x45 centimeters. This compact size makes it versatile and easy to integrate into various living spaces. The square form provides a clean and modern look. The combination of the square shape, upholstery, and decorative buttons creates a piece of furniture that is not only functional but also adds a touch of elegance and style to the room. It's a well-crafted and thoughtfully designed item that contributes to the overall ambiance of the space.













Rectangular Pouffe 50cm x 100cm

Sofa Pouffe

This pouffe is rectangular, measuring 50 centimeters in height and 100 centimeters in width. The elongated shape makes it particularly suitable for use as a footrest or as additional seating for a larger space. The pouffe is constructed to provide a balance of comfort and durability. The overall construction is designed to withstand regular use and maintain its shape over time. The combination of its rectangular shape, upholstery, and functional design as a sofa pouffe creates a piece of furniture that is both aesthetically pleasing and practical. It contributes to the overall design and functionality of the space, providing a comfortable and stylish addition to the room.









Round Pouffe

Sofa Pouffe

The upholstered round pouffe with decorative pins and buttons, along with a steel internal structure, presents a well-balanced fusion of style and functionality. It is a visually appealing and durable piece of furniture that can enhance the overall design of the room while providing a comfortable and versatile seating option. The pouffe is covered in upholstery, offering a comfortable and tactile surface. The upholstery material could range from fabric to leather or other synthetic materials. The choice of material can influence the pouffe's texture, durability, and overall aesthetic.











2 Drawer, 1 Shelf Pouffe 100cm x 40cm x 35cm

Sofa Pouffe

The pouffe has a rectangular shape with dimensions of 100cm (length) \times 40cm (width) \times 35cm (height). This size makes it versatile and well-suited for placement in various areas of a room. This pouffe combines practicality with a modern aesthetic. The upholstery, along with the addition of drawers and a shelf, creates a piece of furniture that not only serves as a comfortable seating option but also contributes to the organization and visual appeal of the room. The design is likely to be sleek and contemporary, making it a suitable addition to modern interiors.







